2010-2011 GMT Reports for District (or Undistricted) District 322 B2

0

-100

-200

-300 -400

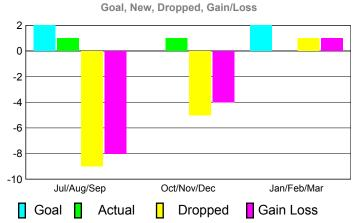
Jul/Aug/Sep

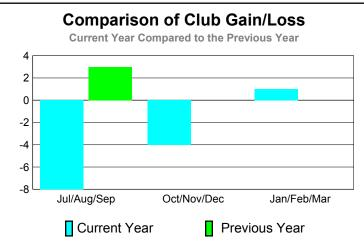
Current Year



Month	Goal	Clubs	<u>Clubs</u>	<u>Clubs</u>	Clubs
Jul/Aug/Sep	2	1	-9	-8	3
Oct/Nov/Dec	0	1	-5	-4	0
Jan/Feb/Mar	2	0	1	1	0
Totals	4	2	-13	-11	3

Club Results 2010-2011





YTD Status Quo Clubs 2010-2011

Status Quo Clubs Compared to Status Quo Members

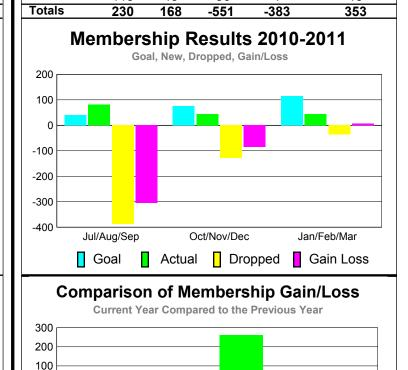
6
4
2
0
-2
-4
-6

Jul/Aug/Sep Oct/Nov/Dec Jan/Feb/Mar

Status Quo Clubs Total Status Quo Members

MEMBERSHIP **Membership** Results <u>Membership</u> 2010-2011 2009-2010 Gain/ Net **Actual** Actual Gain/ Memb New **Dropped** Loss of Loss of Month Goal Memb **Memb Memb** Memb Jul/Aug/Sep 40 -387 -305 82 77 Oct/Nov/Dec 75 43 -128-85 261 Jan/Feb/Mar 115 43 -36 7 15

GMT CA: 6



Gender Comparison 2010-2011

Oct/Nov/Dec

Jan/Feb/Mar

Previous Year

